Balancing Act

Monthly Insights: Global Multi-Asset (June 2022)

Recession worry grows, though it may be more a reflection of continuing post-pandemic economic volatility

By the Multi-Asset Team

21 June 2022

Snapshot

It is not surprising that after the S&P 500 posted negative returns for seven weeks in a row (from the beginning of April through the third week of May), market participants became firmly bearish with an increasing contingent calling for an imminent recession. Defined as negative growth for two consecutive quarters, a recession is certainly in the realm of possibilities (if not probable). However, it may be more a reflection of continued extreme economic volatility following the COVID-19 pandemic, rather than a conventional recession that follows an extended period of economic expansion.

The economic shock that began with COVID-19 lockdowns in early 2020 is still reverberating—from an extreme decline to an outsized upswing, and the aftershocks continue. Policymakers eased the pain into the downturn, but the "all-in" stimulus effort followed by a panicked withdrawal has exaggerated the dysfunctionality of the inventory cycle, where channels of supply and patterns of demand remain imbalanced and highly out of synch. Growth may slow as stimulus is withdrawn and now, excess inventories enter the early stages of burn-off period, which is disinflationary.

Markets are currently pricing for a tightening of as much as 75 basis points in the upcoming Federal Open Market Committee (FOMC) meeting. If the US Federal Reserve (Fed) stays on this projected course, a recession seems likely. But if the whippy data relieves inflationary pressures at the margin—say, with the inventory burn-off—the Fed can and likely will adjust accordingly. The cycle is different in that tightening is less about draining credit excesses from the system than speculation driven by an overextended period of stimulus. Critically, the private sector maintains healthy balance sheets, and there are many pockets of the global economy and capital markets that did not participate in the stimulus-fuelled bubble. They still stand to benefit from returning demand, provided the Fed is not compelled to crush the recovery.

Of course, there are no shortage of risks, and key among them are the potential unintended consequences emanating from the Russia-Ukraine War and the sanctions that followed. For now, provided there are no major policy errors or mistakes, easing growth and with it some degree of inflationary pressures, risk appetite may find some support—but limited to those portions of the market that did not participate in stimulus-boosted earnings and multiple expansion excesses.

Cross-asset¹

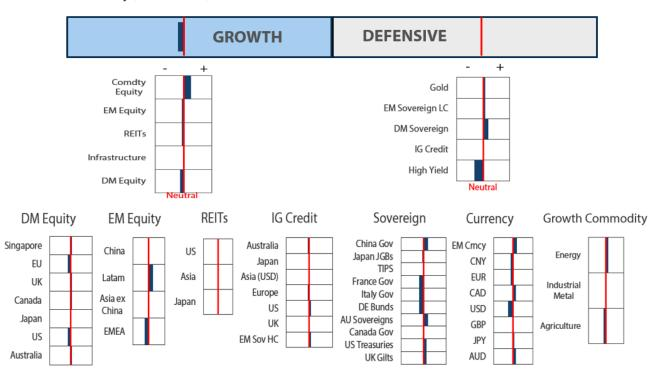
We maintained an underweight to growth assets while increasing defensive assets to neutral on our view that the aggressive repricing of rates is likely behind us, at least for now. Given the tightening of financial conditions, demand is likely to slow at the margin which could impact jobs numbers and other growth measures in the months ahead. Coupled with fading inflation—mostly base effect but with the potential to fade more on sliding demand data—the pressure may be off central banks to sound ever more hawkish in expressing policy intentions. Indeed, some FOMC members have already hinted at the possibility of a rate pause and allowing high levels of bond volatility to ease.

The shift has implications across assets, which is mainly supportive of asset prices—albeit with many risks still hot on the horizon. This month, we added commodity-linked equities to the growth bucket, meaning that we score it relative to other equity risk exposures. Given our positive view on this asset (a view that we have maintained for some time),



we assigned it the highest weight among equity peers, funded from REITs and Infrastructure. While inflation may ease at the margin, production-side impediments continue, which is supportive of commodity prices and earnings. On the defensive side, we reduced high yield (HY) and, to a lesser extent, credit on the premise that weaker growth data adds pressure to spreads; however, we are mindful that if relief transforms into a broader rally in risk assets, spreads have the potential to compress as well. We added to developed market (DM) sovereigns, emerging markets (EM) local currency and gold, which are all likely beneficiaries if Fed policies continue to tilt more dovish.

Asset Class Hierarchy (Team View²)



²The asset classes or sectors mentioned herein are a reflection of the portfolio manager's current view of the investment strategies taken on behalf of the portfolio managed. The research framework is divided into 3 levels of analysis. The scores presented reflect the team's view of each asset relative to others in its asset class. Scores within each asset class will average to neutral, with the exception of Commodity. These comments should not be constituted as an investment research or recommendation advice. Any prediction, projection or forecast on sectors, the economy and/or the market trends is not necessarily indicative of their future state or likely performances.

Research views

Growth assets

Given the latest "ugly" inflation print coming from the US, we are left to wonder if the Fed will indeed kill the recovery to bring inflation "under control". The fact of the matter is that while the Fed can tame inflationary pressures when driven by excess demand (usually fuelled by credit), they will readily admit that they cannot fix supply-side shocks with blunt monetary instruments, except perhaps to crush demand, requiring a deeper recession.

Policy has two sides: (1) central banks that drive monetary policy affecting mainly demand side and (2) political leadership that drives fiscal policy affecting demand, along with other policies that have more effect on the supply side. Collectively, these policies drive supply-demand dynamics, and clearly it is the political faction that has more control over the supply side. Currently, while political leadership has already pulled back on the fiscal impulse to ease demand pressures, other regulations (and sanctions against Russia) are less favourable to supply-side pressures.

¹ The Multi Asset team's cross-asset views are expressed at three different levels: (1) growth versus defensive, (2) cross asset within growth and defensive assets, and (3) relative asset views within each asset class. These levels describe our research and intuition that asset classes behave similarly or disparately in predictable ways, such that cross-asset scoring makes sense and ultimately leads to more deliberate and robust portfolio construction.



Our greatest concern for prospective growth is the lack of coordination between the two sides of policy, monetary and political. In times of war, as currently exists between Russia and Ukraine—and by proxy, NATO and Russia—it can be difficult to coordinate both political policy and monetary policy, but this does not change the mandate of central banks, which is to adhere to its inflation target that is currently significantly out of range.

However, as central bankers pursue their mandate to head off inflation while political policymakers are avidly focused on other matters, other legacy central bank policy pursuits are at risk. Chief among them is Europe where dis-/deflationary conditions gave cover back in 2012 for then European Central Bank (ECB) chief, Mario Draghi, to declare that the ECB would do "whatever it takes" to keep the Eurozone together through an extended arsenal of monetary tools.

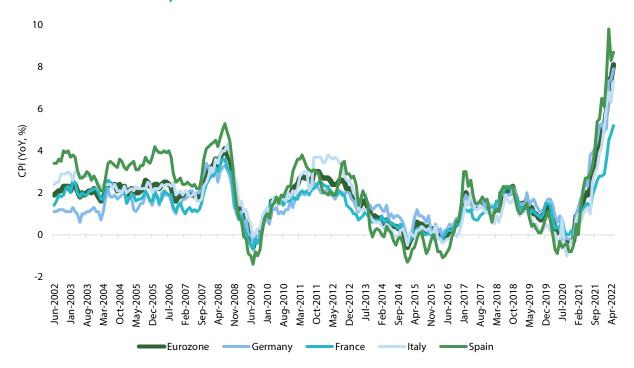
Necessarily, as this ECB prepares to meet its own mandate to fight inflation, some of these measures will have to be withdrawn. This will be an important watch point in the coming weeks or months as the ECB forges ahead in its plans to tighten and what the impact will be on the state of the Eurozone.

The European policy conundrum

Europe is in a difficult position for multiple reasons. It is near the epicentre of the Russia-Ukraine War and is greatly dependent on Russia supply to meet its energy needs. With the massive sanctions imposed on Russia, including direct measures to stop or slow energy imports from Russia, Europe is in a precarious position to find alternative supplies, which become more imperative later in the year as the winter months near.

In the meantime, the supply-side constraints including energy are driving inflation to record levels not seen in many decades. This inflationary dynamic is shared by many other parts of the world, but it is different for Europe in the sense that it has been essentially stuck in a deflationary condition for about a decade.

Chart 1: Inflation across Europe



Source: Bloomberg, June 2022

European growth is slowing, but surveys suggest that the growth outlook is deteriorating rather quickly. Part of this is driven by supply-side constraints and inflation at home, but China's adherence to zero tolerance policies with rolling lockdowns also does contribute, considering the relative dependence of Europe on China demand.



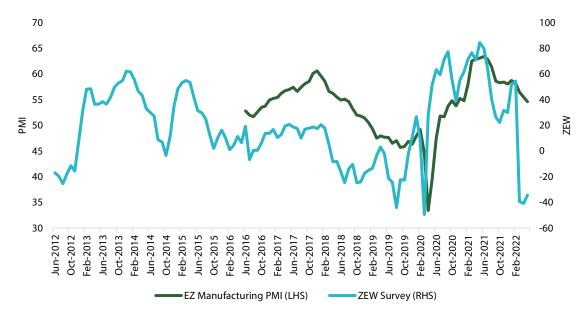


Chart 2: Eurozone PMIs and Germany Expectation of Economic Growth (ZEW)

Source: Bloomberg, June 2022

European equities certainly look inexpensive on the surface, and there is evidence of valuation support, but earnings are clearly at significant risk given the near certainty of a recession. The question is how deep the recession will be. We do believe that China demand will improve later in the year, which would certainly be a tailwind for Europe. However, the removal of extraordinarily easy policy implemented for more than a decade is a serious unknown.

For the moment, we stay very cautious on Europe, which will hinge not just on the degree of its recession but also how it manages the unwind of its accommodative policies. For the moment, the cost of capital in the periphery is on the rise relative to the core, so it will be an important watchpoint to assess the degree of systemic risk as the ECB's journey to tighter policy progresses.

Conviction views on growth assets

- Relief rally averted: We still believe that numerable aspects of inflation will prove transitory, particularly as it relates to the inventory cycle where companies will soon be draining excess inventories. The wild card is that energy is a key risk to the print numbers, and higher energy prices are keeping inflation prints high. Markets are pricing even more tightening ahead and central banks are currently in alignment, so it is difficult to see the case for a relief rally just yet.
- <u>Broadly cautious</u>: So long as central banks stay on their aggressive course to tame
 inflation and inflation print numbers do not relent to adjust this course, recessionary
 risk is certainly on the rise and so is demand. We still like commodity-linked equities for
 their inflation mitigating characteristics, but even these assets are at risk if recessionary
 risks continue to be on the rise.
- <u>Long-term structural headwinds</u>: To be clear, we still believe the global economy will
 need to adjust to structurally higher inflation as a function of commodity price
 pressures and deglobalisation that continues. This will take time, and we expect
 volatility to remain elevated for some time as the adjustment continues.



Defensive assets

Our positive view on sovereign bonds has certainly been challenged this month. Even though annual core inflation rates have begun to peak across developed economies, headline inflation is still pushing higher. Rising energy prices continue to flow through, and central bankers have seemingly given up on differentiating between sources of inflation, be it driven by the supply side or those from the demand side. At the same time, financial conditions have already tightened substantially even though we are still in the early stages of central bank actions. While it is evident that rising oil prices continue to feed into headline inflation pressures, they are also putting the squeeze on household budgets. Central banks will need to balance these forces going forward and therefore we continue to view the current market expectations for aggressive rate hikes this year as overzealous.

We downgraded our view on credit this month as the widening trend for spreads continues. While the push higher has been reasonably orderly to date, the potential for central banks to overtighten monetary policy in pursuit of lower inflation is also rising. Credit fundamentals are still robust, but risk sentiment has soured as US equities struggle to find their footing. Spreads have maintained a tight negative correlation to global equities and so we remain cautious until sentiment turns for the better.

Gold prices have undergone a significant correction since mid-April as the outlook for hikes in the Fed funds rate turned more hawkish. Longer term US real yields also turned positive over this period, likely reducing demand for gold as an inflation hedge relative to inflation linked bonds. As a result, we remain cautious on gold for now.

The ECB's challenge

European bond yields have risen in line with global trends. German 10-year Bunds began the year with negative yields and are now over 1.5%. Chart 3 also shows the significant change in market expectations for the ECB's monetary policy, from a no-change in rates to a deposit rate exceeding 2% in a year's time.

2 Implied ECB rate 5/2023

1.5

1

0.5

-1

capanal marked features for the following section in the feature for the feature feature for the feature for the feature feature for the feature feature for the feature feature feature for the feature feature feature for the feature f

Chart 3: Germany 10-year yield versus cash rate expectations

Source: Bloomberg, June 2022



Viewed primarily through an inflation lens, this aggressive path for monetary policy tightening would seem reasonable. Eurozone CPI is undoubtedly running hot, exceeding 8% per annum, as shown in Chart 4. Core inflation is not nearly as strong, at just under 4%. However, the challenge for all central banks is how to bring down inflation that is strongly impacted by volatile inputs such as energy and food prices. Along with many other countries and regions, European inflation is currently being pressured by rising oil prices.

9 140 8 120 7 100 6 5 80 % 60 3 2 40 1 20 0 -1 0 Aug-2019 Nov-2016 Aug-2018 Nov-2018 May-2019 Aug-2020 Feb-2017 Feb-2018 May-2018 Feb-2019 Nov-2019 Feb-2020 May-2020 Nov-2020 Feb-2022 May-2022 Feb-2021 Aug-201 May-201 EU CPI (LHS) EU core CPI (LHS) Oil futures (RHS)

Chart 4: Eurozone inflation versus oil prices

Source: Bloomberg, May 2022

These strong inflation pressures most certainly present a particular challenge for the ECB given its monetary policy over the last 10 years. Chart 5 shows annual GDP growth averaging a little over 1% in Europe over the last 10 years. For most of this period, the ECB's monetary policy has been very supportive with a negative deposit rate and two significant periods of quantitative easing starting in 2014 and again in 2020.

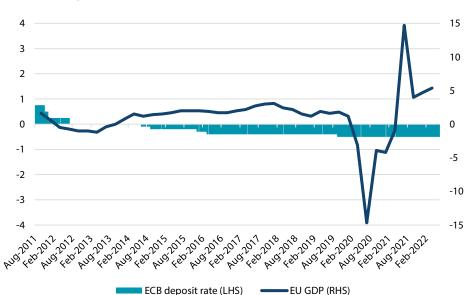


Chart 5: ECB deposit rate and EU GDP

Source: Bloomberg, May 2022



This begs the question as to how much ECB tightening can Europe really withstand in its pursuit of taming inflation. Its economy has only managed to grow at 1% even with the extraordinary support from the ECB since 2014. Against this backdrop, we believe that scepticism around the ECB's ability to raise rates at the pace implied by market pricing is surely warranted.

Conviction views on defensive assets

• <u>Back to being cautious on duration</u>: While core inflation measures have shown signs of peaking, headline inflation is still on the rise. Central banks are responding to these headline pressures and seem willing to apply the monetary policy brakes strongly in response.

Process

In-house research to understand the key drivers of return:

Valuation	Momentum	Macro
Quant models to assess relative value	Quant models to measure asset momentum over the medium term	Analyse macro cycles with tested correlation to asset
Example for equity use 5Y CAPE, P/B & ROE	Used to inform valuation model	Monetary policy, fiscal policy, consumer, earnings & liquidity cycles
Example		
+	N	N
	Final Score +	



Important information: This document is prepared by Nikko Asset Management Co., Ltd. and/or its affiliates (**Nikko AM**) and is for distribution only under such circumstances as may be permitted by applicable laws. This document does not constitute personal investment advice or a personal recommendation and it does not consider in any way the objectives, financial situation or needs of any recipients. All recipients are recommended to consult with their independent tax, financial and legal advisers prior to any investment.

This document is for information purposes only and is not intended to be an offer, or a solicitation of an offer, to buy or sell any investments or participate in any trading strategy. Moreover, the information in this document will not affect Nikko AM's investment strategy in any way. The information and opinions in this document have been derived from or reached from sources believed in good faith to be reliable but have not been independently verified. Nikko AM makes no guarantee, representation or warranty, express or implied, and accepts no responsibility or liability for the accuracy or completeness of this document. No reliance should be placed on any assumptions, forecasts, projections, estimates or prospects contained within this document. This document should not be regarded by recipients as a substitute for the exercise of their own judgment. Opinions stated in this document may change without notice.

In any investment, past performance is neither an indication nor guarantee of future performance and a loss of capital may occur. Estimates of future performance are based on assumptions that may not be realised. Investors should be able to withstand the loss of any principal investment. The mention of individual securities, sectors, regions or countries within this document does not imply a recommendation to buy or sell.

Nikko AM accepts no liability whatsoever for any loss or damage of any kind arising out of the use of all or any part of this document, provided that nothing herein excludes or restricts any liability of Nikko AM under applicable regulatory rules or requirements.

All information contained in this document is solely for the attention and use of the intended recipients. Any use beyond that intended by Nikko AM is strictly prohibited.

Japan: The information contained in this document pertaining specifically to the investment products is not directed at persons in Japan nor is it intended for distribution to persons in Japan. Registration Number: Director of the Kanto Local Finance Bureau (Financial Instruments firms) No. 368 Member Associations: The Investment Trusts Association, Japan/Japan Investment Advisers Association.

United Kingdom and rest of Europe: This document is communicated by Nikko Asset Management Europe Ltd, which is authorised and regulated in the United Kingdom by the Financial Conduct Authority (the FCA) (FRN 122084). This document constitutes a financial promotion for the purposes of the Financial Services and Markets Act 2000 (as amended) (FSMA) and the rules of the FCA in the United Kingdom, and is directed at professional clients as defined in the FCA Handbook of Rules and Guidance.

United States: This document may not be duplicated, quoted, discussed or otherwise shared without prior consent. Any offering or distribution of a Fund in the United States may only be conducted via a licensed and registered broker-dealer or a duly qualified entity. Nikko Asset Management Americas, Inc. is a United States Registered Investment Adviser.

Singapore: This document is for information to institutional investors as defined in the Securities and Futures Act (Chapter 289), and intermediaries only. Nikko Asset Management Asia Limited (Co. Reg. No. 198202562H) is regulated by the Monetary Authority of Singapore.

Hong Kong: This document is for information to professional investors as defined in the Securities and Futures Ordinance, and intermediaries only. The contents of this document have not been reviewed by the Securities and Futures Commission or any regulatory authority in Hong Kong. Nikko Asset Management Hong Kong Limited is a licensed corporation in Hong Kong.

New Zealand: This document is issued in New Zealand by Nikko Asset Management New Zealand Limited (Company No. 606057, FSP22562). It is for the use of wholesale clients, researchers, licensed financial advisers and their authorised representatives only.

Kingdom of Bahrain: The document has not been approved by the Central Bank of Bahrain which takes no responsibility for its contents. No offer to the public to purchase the Strategy will be made in the Kingdom of Bahrain and this document is intended to be read by the addressee only and must not be passed to, issued to, or shown to the public generally.

Kuwait: This document is not for general circulation to the public in Kuwait. The Strategy has not been licensed for offering in Kuwait by the Kuwaiti Capital Markets Authority or any other relevant Kuwaiti government agency. The offering of the Strategy in Kuwait on the basis a private placement or public offering is, therefore, restricted in accordance with Decree Law No. 7 of 2010 and the bylaws thereto (as amended). No private or public offering of the Strategy is being made in Kuwait, and no agreement relating to the sale of the Strategy will be concluded in Kuwait. No marketing or solicitation or inducement activities are being used to offer or market the Strategy in Kuwait.

Kingdom of Saudi Arabia: This document is communicated by Nikko Asset Management Europe Ltd (Nikko AME), which is authorised and regulated by the Financial Services and Markets Act 2000 (as amended) (FSMA) and the rules of the Financial Conduct Authority (the FCA) in the United Kingdom (the FCA Rules). This document should not be reproduced, redistributed, or sent directly or indirectly to any other party or published in full or in part for any purpose whatsoever without a prior written permission from Nikko AME.

This document does not constitute investment advice or a personal recommendation and does not consider in any way the suitability or appropriateness of the subject matter for the individual circumstances of any recipient. In providing a person with this document, Nikko AME is not treating that person as a client for the purposes of the FCA Rules other than those relating to financial promotion and that person will not therefore benefit from any protections that would be available to such clients.

Nikko AME and its associates and/or its or their officers, directors or employees may have or have had positions or material interests, may at any time make purchases and/or sales as principal or agent, may provide or have provided corporate finance services to issuers or may provide or have provided significant advice or investment services in any investments referred to in this document or in related investments. Relevant confidential information, if any, known within any company in the Nikko AM group or Sumitomo Mitsui Trust Holdings group and not available to Nikko AME because of regulations or internal procedure is not reflected in this document. The investments mentioned in this document may not be eligible for sale in some states or countries, and they may not be suitable for all types of investors.

Oman: The information contained in this document nether constitutes a public offer of securities in the Sultanate of Oman as contemplated by the Commercial companies law of Oman (Royal decree 4/74) or the Capital Markets Law of Oman (Royal Decree80/98, nor does it constitute an offer to sell, or the solicitation of any offer to buy non-Omani securities in the Sultanate of Oman as contemplated by Article 139 of the Executive Regulations to the Capital Market law (issued by Decision No. 1/2009). This document is not intended to lead to the conclusion of any contract of whatsoever nature within the territory of the Sultanate of Oman.

Qatar (excluding QFC): The Strategies are only being offered to a limited number of investors who are willing and able to conduct an independent investigation of the risks involved in an investment in such Strategies. The document does not constitute an offer to the public and should not be reproduced, redistributed, or sent directly or indirectly to any other party or published in full or in part for any purpose whatsoever without a prior written permission from Nikko Asset Management Europe Ltd (Nikko AME). No transaction will be concluded in your jurisdiction and any inquiries regarding the Strategies should be made to Nikko AME.



United Arab Emirates (excluding DIFC): This document and the information contained herein, do not constitute, and is not intended to constitute, a public offer of securities in the United Arab Emirates and accordingly should not be construed as such. The Strategy is only being offered to a limited number of investors in the UAE who are (a) willing and able to conduct an independent investigation of the risks involved in an investment in such Strategy, and (b) upon their specific request.

The Strategy has not been approved by or licensed or registered with the UAE Central Bank, the Securities and Commodities Authority or any other relevant licensing authorities or governmental agencies in the UAE. This document is for the use of the named addressee only and should not be given or shown to any other person (other than employees, agents or consultants in connection with the addressee's consideration thereof). No transaction will be concluded in the UAE and any inquiries regarding the Strategy should be made to Nikko Asset Management Europe Ltd.

Republic of Korea: This document is being provided for general information purposes only, and shall not, and under no circumstances is, to be construed as, an offering of financial investment products or services. Nikko AM is not making any representation with respect to the eligibility of any person to acquire any financial investment product or service. The offering and sale of any financial investment product is subject to the applicable regulations of the Republic of Korea. Any interests in a fund or collective investment scheme shall be sold after such fund is registered under the private placement registration regime in accordance with the applicable regulations of the Republic of Korea, and the offering of such registered fund shall be conducted only through a locally licensed distributor.