By the Asian Equity Team

18 February 2021

# **Summary**



- Asian stocks brushed aside uncertainties posed by new COVID-19 variants and climbed higher in January. The MSCI AC Asia ex Japan Index rose 4.1% in US dollar (USD) terms over the month.
- China and Taiwan were the best performers in January. China was buoyed by better-than-expected fourth quarter GDP growth, while Taiwan was aided by the strong performance of index heavyweight Taiwan Semiconductor Manufacturing Company.
- Conversely, the ASEAN region lagged. In the Philippines, extended travel
  curbs and weak export data raised concerns about the country's fragile
  economic recovery. Meanwhile, the Malaysian government re-imposed
  the Movement Control Order in several states and subsequently declared
  a state of emergency to rein in rising COVID-19 infections.
- Most Asian countries have plenty of fiscal and/or monetary stimulus headroom, and their superior growth and better national finances are available at a significant discount to developed markets. A languid USD should enhance local currency returns in Asian markets.

## Market review

## Regional stocks climb higher in January

While developed-market equities experienced a downturn in January, Asian stocks brushed aside uncertainties posed by new COVID-19 variants and climbed higher. Regional equities were supported by China's better-than-expected fourth quarter (4Q20) economic growth and the continued optimism about a vaccine-led regional economic recovery as more Asian countries began rolling out mass COVID-19 vaccination programmes.



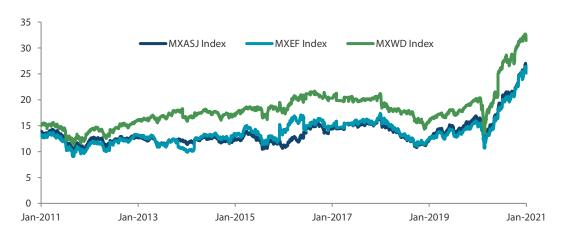
For the month, the MSCI AC Asia ex Japan Index rose 4.1% in US dollar (USD) terms, outperforming the MSCI AC World Index, which fell 1.0%. Within the region, China, Taiwan and Hong Kong were the best performers in USD terms (as measured by the MSCI indices), while the Philippines, Malaysia and Indonesia were the worst performers.

Chart 1: 1-year market performance of MSCI AC Asia ex Japan versus Emerging Markets versus All Country World Index



Source: Bloomberg, 31 January 2021. Returns are in USD. Past performance is not necessarily indicative of future performance.

Chart 2: MSCI AC Asia ex Japan versus Emerging Markets versus All Country World Index price-to-earnings



Source: Bloomberg, 31 January 2021. Returns are in USD. Past performance is not necessarily indicative of future performance.

#### **China and Taiwan outperform**

In China, stocks jumped 7.4% in USD terms in January, buoyed by rising hope of a sustainable recovery in the world's second largest economy, which grew 6.5% year-on-year (YoY) in 4Q20. For the whole of 2020, China's GDP grew 2.3%, making it the only major economy in the world to avoid a contraction last year as many nations struggled to contain the COVID-19 pandemic.

Similarly, Taiwanese stocks rose 6.5% in USD terms, driven by the strong performance of index heavyweight Taiwan Semiconductor Manufacturing Company, following the announcement of a larger-than-expected USD 28 billion capital expenditure plan for 2021.



## Hong Kong tracks the regional upswing, South Korea sees muted gains

Elsewhere, Hong Kong and South Korean stocks turned in USD gains of 2.0% and 1.2%, respectively, for the month. Hong Kong equities were boosted by strong buying from mainland Chinese investors through the Shanghai-Hong Kong Stock Connect.

In South Korea, stocks turned in muted gains, weighed down by a rise in COVID-19 cases in the country and a correction in Samsung Electronics shares after the company's vice chairman Jay Y. Lee was sentenced to two and a half years in prison over a bribery case.

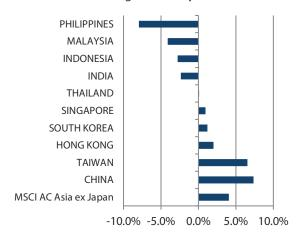
#### **India and ASEAN underperform**

In India, stocks returned -2.3% in USD terms, as sentiment was dampened by the new coronavirus strains and news of fresh border tensions with China. The country is set to announce its annual budget in early February with spending measures to boost the pandemic-hit economy.

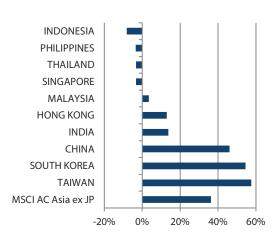
In the ASEAN region, stocks lagged their regional peers and turned in mixed performance in January. Singapore and Thailand were the best performing ASEAN markets, with respective USD returns of 1.0% and 0.1%, while the Philippines, Malaysia and Indonesia incurred respective USD losses of 8.0%, 4.1% and 2.8%. In the Philippines, extended travel curbs and weak export data raised concerns about the country's fragile economic recovery. Meanwhile, the Malaysian government re-imposed the Movement Control Order in several states in mid-January and subsequently declared a state of emergency to rein in rising COVID-19 infections.

## Chart 3: MSCI AC Asia ex Japan Index<sup>1</sup>

For the month ending 31 January 2021



For the year ending 31 January 2021



Source: Bloomberg, 31 January 2021

<sup>1</sup>Note: Equity returns refer to MSCI indices quoted in USD. Returns are based on historical prices. Past performance is not necessarily indicative of future performance.

## Market outlook

#### Asian countries have ample fiscal and monetary stimulus headroom

Asian countries have, by and large, handled the COVID-19 pandemic better than their western counterparts and are now emerging from their post-outbreak nadirs. Most of these countries also have plenty of fiscal and/or monetary stimulus headroom. And this superior growth and better national finances are available at a significant discount to developed markets. A languid USD should enhance local currency returns in these "risk assets".



## China could see a broadening and deepening of innovation

China aims to remain open to the world (international circulation), while engineering a shift from infrastructure-led growth to innovation- and consumption-led growth (domestic circulation). Announcements or targets in the areas of fiscal sustainability, stabilising supply chains (especially as it pertains to technology) and addressing climate change via the national emissions trading scheme show a commitment to "walk the talk". The government's nononsense approach towards corruption and abuse of power, even if the perpetrators are the giants of China's digital economy, ought to lead to a broadening and deepening of innovation. Meanwhile, Hong Kong continues to come to terms with the reality that the "one country, two systems" is only possible if the "one country" doesn't feel threatened by the "second system". Accordingly, we favour areas of improving domestic demand, localisation and strategic industry development.

## Focusing on private sector banks, digital services and logistics in India

India's government has pushed through labour and agriculture reforms that could be transformative if executed well. Labour reforms have also relaxed onerous restrictions on lay-offs, fixed-term employment and unions, thereby boosting efficiency. The new laws significantly reduce the compliance burden, which has been a major deterrent for investments in labour-intensive sectors in much need of productivity improvements, such as agriculture. This sector will also benefit from the recent passage of reforms announced in May via much-needed investment in the supply chain, which makes it more efficient. We continue to focus on sub-sectors benefiting from trends such as market consolidation, formalisation, and companies that reduce the friction of doing business, namely private sector banks, digital services and logistics.

#### Selective in South Korea, Taiwan and ASEAN

Increased digitisation—of work, health, manufacturing, social media, clean energy, or commerce—relies heavily on the semiconductor industry and the technology supply chain. In this regard, South Korea and Taiwan remain well positioned, notwithstanding the rising tensions between China and the US. However, a cautious and selective approach is warranted.

In the ASEAN region, COVID-19 has catalysed a massive acceleration in digitisation, notably in Indonesia. And Indonesia and Vietnam, in particular, are benefiting from the redesign of supply chains currently heavily reliant on China. Thailand's lacklustre economy needs a sizeable fiscal impulse, one that is unlikely given ongoing political developments. Singapore's stock market remains a proxy for the region, albeit with a better governance framework. Besides continued capital inflows from Hong Kong, there is little fundamentally that excites us here in Singapore. The Philippines is showing early signs of a cyclical recovery, and we are content to stay watchful for now. Malaysia remains uninteresting except in niche segments.



Chart 4: MSCI AC Asia ex Japan price-to-earnings



Source: Bloomberg, 31 January 2021. Ratios are computed in USD. The horizontal lines represent the average (the middle line) and one standard deviation on either side of this average for the period shown. Past performance is not necessarily indicative of future performance.

Chart 5: MSCI AC Asia ex Japan price-to-book



Source: Bloomberg, 31 January 2021. Ratios are computed in USD. The horizontal lines represent the average (the middle line) and one standard deviation on either side of this average for the period shown. Past performance is not necessarily indicative of future performance.



**Important information:** This document is prepared by Nikko Asset Management Co., Ltd. and/or its affiliates (**Nikko AM**) and is for distribution only under such circumstances as may be permitted by applicable laws. This document does not constitute personal investment advice or a personal recommendation and it does not consider in any way the objectives, financial situation or needs of any recipients. All recipients are recommended to consult with their independent tax, financial and legal advisers prior to any investment.

This document is for information purposes only and is not intended to be an offer, or a solicitation of an offer, to buy or sell any investments or participate in any trading strategy. Moreover, the information in this document will not affect Nikko AM's investment strategy in any way. The information and opinions in this document have been derived from or reached from sources believed in good faith to be reliable but have not been independently verified. Nikko AM makes no guarantee, representation or warranty, express or implied, and accepts no responsibility or liability for the accuracy or completeness of this document. No reliance should be placed on any assumptions, forecasts, projections, estimates or prospects contained within this document. This document should not be regarded by recipients as a substitute for the exercise of their own judgment. Opinions stated in this document may change without notice.

In any investment, past performance is neither an indication nor guarantee of future performance and a loss of capital may occur. Estimates of future performance are based on assumptions that may not be realised. Investors should be able to withstand the loss of any principal investment. The mention of individual securities, sectors, regions or countries within this document does not imply a recommendation to buy or sell.

Nikko AM accepts no liability whatsoever for any loss or damage of any kind arising out of the use of all or any part of this document, provided that nothing herein excludes or restricts any liability of Nikko AM under applicable regulatory rules or requirements.

All information contained in this document is solely for the attention and use of the intended recipients. Any use beyond that intended by Nikko AM is strictly prohibited.

**Japan:** The information contained in this document pertaining specifically to the investment products is not directed at persons in Japan nor is it intended for distribution to persons in Japan. Registration Number: Director of the Kanto Local Finance Bureau (Financial Instruments firms) No. 368 Member Associations: The Investment Trusts Association, Japan/Japan Investment Advisers Association.

United Kingdom and rest of Europe: This document is communicated by Nikko Asset Management Europe Ltd, which is authorised and regulated in the United Kingdom by the Financial Conduct Authority (the FCA) (FRN 122084). This document constitutes a financial promotion for the purposes of the Financial Services and Markets Act 2000 (as amended) (FSMA) and the rules of the FCA in the United Kingdom, and is directed at professional clients as defined in the FCA Handbook of Rules and Guidance.

**United States:** This document may not be duplicated, quoted, discussed or otherwise shared without prior consent. Any offering or distribution of a Fund in the United States may only be conducted via a licensed and registered broker-dealer or a duly qualified entity. Nikko Asset Management Americas, Inc. is a United States Registered Investment Adviser.

**Singapore:** This document is for information to institutional investors as defined in the Securities and Futures Act (Chapter 289), and intermediaries only. Nikko Asset Management Asia Limited (Co. Reg. No. 198202562H) is regulated by the Monetary Authority of Singapore. **Hong Kong:** This document is for information to professional investors as defined in the Securities and Futures Ordinance, and intermediaries only. The contents of this document have not been reviewed by the Securities and Futures Commission or any regulatory authority in Hong Kong. Nikko Asset Management Hong Kong Limited is a licensed corporation in Hong Kong.

**Australia:** This document is issued in Australia by Nikko AM Limited (ABN 99 003 376 252, AFSL 237563). It is for the use of wholesale clients, researchers, licensed financial advisers and their authorised representatives only.

**New Zealand:** This document is issued in New Zealand by Nikko Asset Management New Zealand Limited (Company No. 606057, FSP22562). It is for the use of wholesale clients, researchers, licensed financial advisers and their authorised representatives only.

**Kingdom of Bahrain:** The document has not been approved by the Central Bank of Bahrain which takes no responsibility for its contents. No offer to the public to purchase the Strategy will be made in the Kingdom of Bahrain and this document is intended to be read by the addressee only and must not be passed to, issued to, or shown to the public generally.

**Kuwait:** This document is not for general circulation to the public in Kuwait. The Strategy has not been licensed for offering in Kuwait by the Kuwaiti Capital Markets Authority or any other relevant Kuwaiti government agency. The offering of the Strategy in Kuwait on the basis a private placement or public offering is, therefore, restricted in accordance with Decree Law No. 7 of 2010 and the bylaws thereto (as amended). No private or public offering of the Strategy is being made in Kuwait, and no agreement relating to the sale of the Strategy will be concluded in Kuwait. No marketing or solicitation or inducement activities are being used to offer or market the Strategy in Kuwait.

**Kingdom of Saudi Arabia:** This document is communicated by Nikko Asset Management Europe Ltd (Nikko AME), which is authorised and regulated by the Financial Services and Markets Act 2000 (as amended) (FSMA) and the rules of the Financial Conduct Authority (the FCA) in the United Kingdom (the FCA Rules). This document should not be reproduced, redistributed, or sent directly or indirectly to any other party or published in full or in part for any purpose whatsoever without a prior written permission from Nikko AME.

This document does not constitute investment advice or a personal recommendation and does not consider in any way the suitability or appropriateness of the subject matter for the individual circumstances of any recipient. In providing a person with this document, Nikko AME is not treating that person as a client for the purposes of the FCA Rules other than those relating to financial promotion and that person will not therefore benefit from any protections that would be available to such clients.

Nikko AME and its associates and/or its or their officers, directors or employees may have or have had positions or material interests, may at any time make purchases and/or sales as principal or agent, may provide or have provided corporate finance services to issuers or may provide or have provided significant advice or investment services in any investments referred to in this document or in related investments. Relevant confidential information, if any, known within any company in the Nikko AM group or Sumitomo Mitsui Trust Holdings group and not available to Nikko AME because of regulations or internal procedure is not reflected in this document. The investments mentioned in this document may not be eligible for sale in some states or countries, and they may not be suitable for all types of investors.

**Oman:** The information contained in this document nether constitutes a public offer of securities in the Sultanate of Oman as contemplated by the Commercial companies law of Oman (Royal decree 4/74) or the Capital Markets Law of Oman (Royal Decree80/98, nor does it constitute an offer to sell, or the solicitation of any offer to buy non-Omani securities in the Sultanate of Oman as contemplated by Article 139 of the Executive Regulations to the Capital Market law (issued by Decision No. 1/2009). This document is not intended to lead to the conclusion of any contract of whatsoever nature within the territory of the Sultanate of Oman.

**Qatar (excluding QFC):** The Strategies are only being offered to a limited number of investors who are willing and able to conduct an independent investigation of the risks involved in an investment in such Strategies. The document does not constitute an offer to the public and should not be reproduced, redistributed, or sent directly or indirectly to any other party or published in full or in part for any purpose whatsoever without a prior written permission from Nikko Asset Management Europe Ltd (Nikko AME). No transaction will be concluded in your jurisdiction and any inquiries regarding the Strategies should be made to Nikko AME.

# **Asian Equity Monthly**



**United Arab Emirates (excluding DIFC):** This document and the information contained herein, do not constitute, and is not intended to constitute, a public offer of securities in the United Arab Emirates and accordingly should not be construed as such. The Strategy is only being offered to a limited number of investors in the UAE who are (a) willing and able to conduct an independent investigation of the risks involved in an investment in such Strategy, and (b) upon their specific request.

The Strategy has not been approved by or licensed or registered with the UAE Central Bank, the Securities and Commodities Authority or any other relevant licensing authorities or governmental agencies in the UAE. This document is for the use of the named addressee only and should not be given or shown to any other person (other than employees, agents or consultants in connection with the addressee's consideration thereoft

No transaction will be concluded in the UAE and any inquiries regarding the Strategy should be made to Nikko Asset Management Europe Ltd. **Republic of Korea:** This document is being provided for general information purposes only, and shall not, and under no circumstances is, to be construed as, an offering of financial investment products or services. Nikko AM is not making any representation with respect to the eligibility of any person to acquire any financial investment product or service. The offering and sale of any financial investment product is subject to the applicable regulations of the Republic of Korea. Any interests in a fund or collective investment scheme shall be sold after such fund is registered under the private placement registration regime in accordance with the applicable regulations of the Republic of Korea, and the offering of such registered fund shall be conducted only through a locally licensed distributor.